

MiJia Smart PTZ Camera

Manual

GLOBAL

GLOBAL

CHINDAMO

GLOBAL

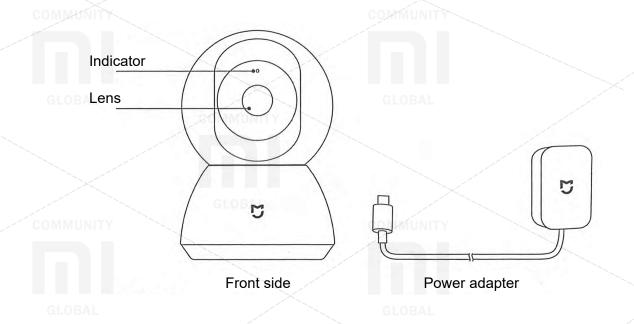
GLODAL





Acquaintance

Package: MiJia Smart PTZ Camera x1, power adapter x1, instruction x1



Technical specifications

Name: MiJia Smart PTZ Camera

Model: MJSXJ01CM

Power consumption: 5V = 2A

Resolution: 720p

Operating temperature: 10 ° C ~ 50 ° C

Data storage: Micro SD card (maximum support 32GB)

Support: Android 4.0 or iOS 7.0 or higher

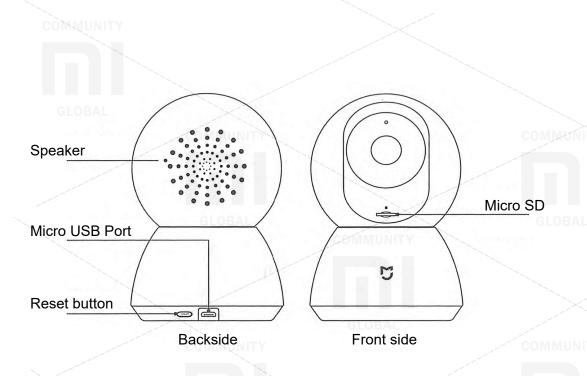
CMIIT ID: 2017DP1192

Standard: Q31 / 011500019BC004-2015

Size: 115x78x78mm

Weight: 239g

Viewing Angle: 100.4 ° Focal length: 2.8mm



- Camera button

Reset button: Press and hold the button to reset

- Indicator

Constantly lit blue indicator: connection is made / normal use of the device

Flashing orange: waiting for connection

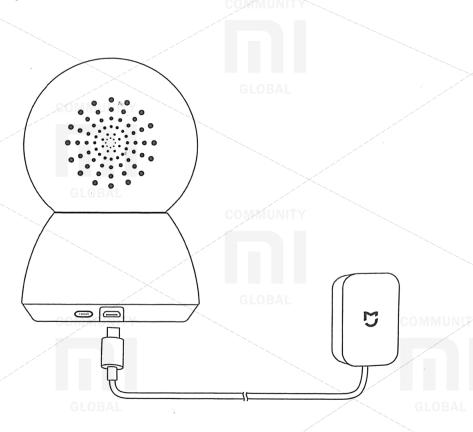
Blinking Blue: Internet Problems

Slow Flashing Orange: Software Update

Подключение

- Turning the camera on

Connect the power adapter to the Micro USB port of the device, after which the orange indicator will flash.



- * If the orange indicator does not light up, press and hold the reset button.
- * After connecting the device to the power supply, before turning the camera lens in different directions, perform all camera settings in the mobile application.

- Installation of the APP

To install the client application on your smartphone, open the Mi Store and find the «Mi Smart Home» APP or scan the QR code.

This device is already in the list of devices in the «MI Smart Home», supports the MIUI system, and can also interface with other smart devices in your home.



- Connecting Other Devices

Open the APP and connect other devices using the prompts of the client application (for fast connection of other devices a good Wi-Fi signal is needed, the camera should be turned on and the orange indicator should blink).





The presence of toxic and harmful substances

Detail title	Pb	Hg	Cd	Cr6+	PBB	PBDE 6
External device design	0	0	c O privi	UOTY	0	0
PCB	0	0	0	0	0	0
Power cable	0	0	0	0	0	0
Additional accessories	0	0	O _{GLO}	0	0	0

A: Toxic and harmful substances in all components of this device are contained in an amount below the limit value according to SJ / T11363-2006 «Requirements for limiting the presence of toxic and harmful substances in goods.»

X: indicates the presence of toxic and noxious substances in at least one of the components of this device in an amount exceeding the limit value, according to SJ / T11363-2006 «Requirements for limiting the presence of toxic and harmful substances in goods.»



Manufacturer: Shanghai Chuangmi Technology Ltd.

Address: Shanghai city, ZhangJiang Gaokejiyuan District, Chengxia Road

399, Alley 1, Office 908

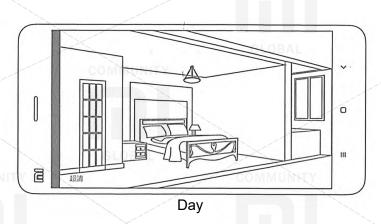
Camera functions


- Check the situation in the house with a video camera for 24 hours (automatic switching night / day shooting)

Camera switching mode

Panoramic 360 ° view, remote control of the angle of view of the camera lens

Image correction function, wide-angle image distortion correction



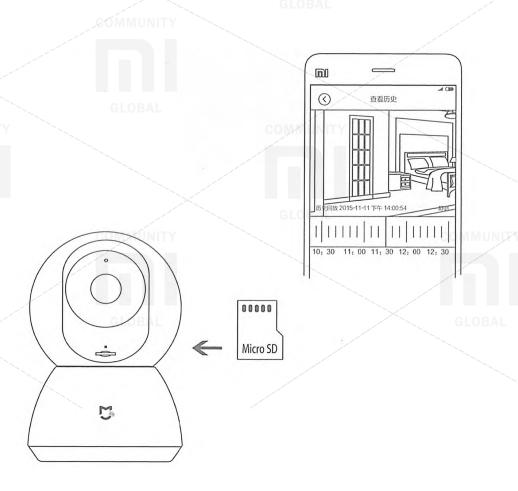


Night

- Records history

By inserting the Micro SD card into the camera slot, you can record and save the video, then at any time view everything that happened earlier in your home.

Make sure the Micro SD card is functioning properly. Maximum support for Micro SD card 32 GB. Choose FAT 32 memory card format.



Control in your home

- Different viewing angle at different times

The function of saving different scenes, changing the angle of view at a certain time in accordance with the user settings. Sending notifications to your mobile phone.

Sensitivity (low sensitivity of the camera by default, high / low sensitivity support)

In case of motion detection in the room, the camera records video and sends it to the APP.

(150 C)

- Use of the camera by all family members

Provide access to your family members to view the video recording of the camera using the settings in the APP. To have access to one camera, all users must install the APP and use the same account.





Guarantee

Warranty service is carried out in accordance with the law on «Consumer Rights of the People's Republic of China» and «Law on the quality of China's products.» Warranty service includes:

- 1. Within 7 days from the date of purchase, in case of a problem from the «Fault List», the Xiaomi Service Center determines the cause of the problem, after which you can choose a free replacement of the goods, return or repair.
- 2. Within 8-15 days from the date of purchase, in case of a problem from the «Fault List», the Xiaomi Service Center identifies the problem, after which you choose a free replacement or repair.
- 3. Within 12 months from the date of purchase, in case of a problem from the «Fault List», the Xiaomi Service Center determines the problem, after which you are provided with free repair.

Conditions that are not covered by warranty service

- 1. Maintenance of the device in unauthorized service centers, improper use, fall, negligence, abuse, liquid penetration, accident if the label and labeling of the device are torn or smeared;
- 2. The warranty has expired;
- 3. Damage caused by force majeure;
- 4. Breakdowns that do not correspond to the «List of faults» of the Xiaomi Service Center;
- 5. Breakdown of the device from the «Fault List», which arose in connection with the human factor and which prevent its normal operation.

Online service: www.mi.com/service Hot line number: 400-100-56678

More information can be found at: www.mi.com